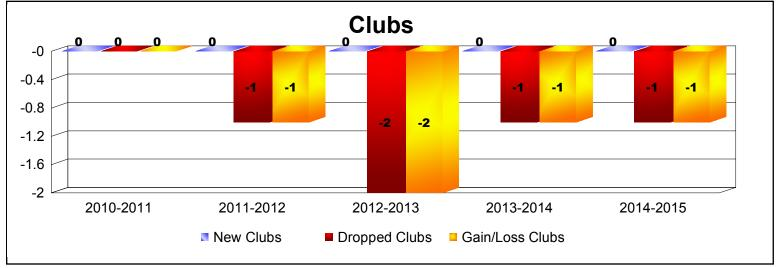
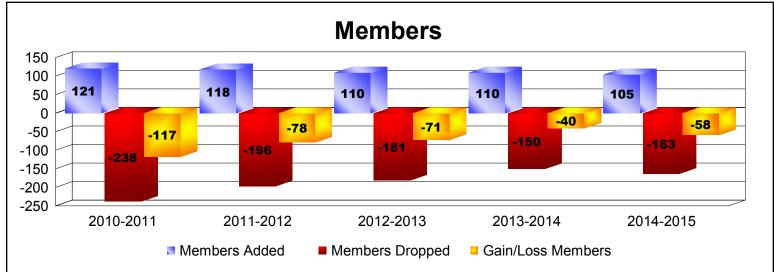
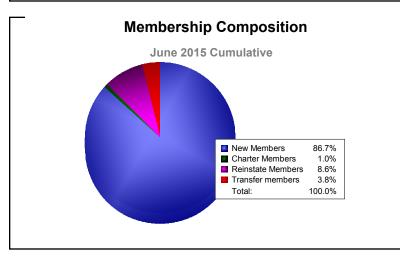
District 23 A

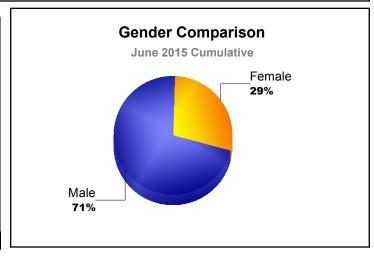
As of June 2015 Cumulative

Year	New Clubs	Dropped Clubs	Gain/ Loss Clubs	New Members	Charter Members	Reinstate Members	Transfer Members	Total Member Added	Total Members Dropped	Gain/ Loss Members
2010-2011	0	0	0	108	0	11	2	121	-238	-117
2011-2012	0	-1	-1	105	0	8	5	118	-196	-78
2012-2013	0	-2	-2	94	0	6	10	110	-181	-71
2013-2014	0	-1	-1	98	0	9	3	110	-150	-40
2014-2015	0	-1	-1	91	1	9	4	105	-163	-58
Average	0	-1	-1	99	0	9	5	113	-186	-73









MBR0065 Page 1 of 1 7/23/2015 9:07:48AM